

# STL362CS

Product Family Commercial width Commercial height Installation Kitchen panel N° baskets Motor EAN code

Dishwashers 60 cm 82 cm Fully-integrated built-in Not supplied 3, Flexi Single phase 8017709324384



## Programs

(27min 45° 60 ECO 50°	AUTO 65° 70°	â75°	
N. of programmes	10+1	Green express	Yes
Washing temperatures	38, 45, 50, 55, 65, 70, 75 °C	Auto sensor 45-65	Yes
Soak	Yes	Mix	Yes
Express 27'	Yes	Intense	Yes
Crystal	Yes	Self clean	Yes
Full express - 60	Yes	Hygiene 99,9%	Yes
minutes		Delicate	
ECO	Yes		

### Options

F () ()

Dry Assist+ option Delay timer option Yes Up to 24 hours 1/2 load FlexiZone Yes option Special programs option Yes

### Baskets

Š

Basket colour Basket components colour Handle

Grey Grey

In plastic on upper and lower basket Largest loadable dish in<br/>upper basket19,0 cmLower BasketWith 2 foldable racksLower basket with anti-<br/>drip insertsYes



Upper Basket Height adjustment of the upper basket

With central fixed racks On three levels (5 cm) Largest loadable dish in 30,0 cm lower basket Colour Inner Blue Components

### **Technical Features**

598 mm	Water supply	Single; cold/hot water max.
545 mm		60°C - energysave with hot
LED display (3 digit)		water up to 35%
818 mm		100°fH;58°dH
Electronic	Drying system	Natural condenser drying, with Dry Assist + automatic
Delayed start, Programme time indicator		door opening system at the end of the cycle
Symbols	Steam protection	In plastic
Yes	Tub material	Stainless steel
Light	Filter	Stainless steel
Light	Concealed heating	Yes
Acoustic signal	element	
Orbital	Hinges	Self balancing, Sliding,
Single		FLEXIFIT
With electronic setting	Min. and max. frontal	2,5 - 11 kg
Yes	• •	
Total Acquastop	Min. and max plinth height	50 - 215 mm
	Adjustable feet	7cm, from 820 to 890 mm
	Back cover	Yes
	Depth of dishwasher with open door (mm)	1146
	Back feet adjustable from front	Yes
	545 mm LED display (3 digit) 818 mm Electronic Delayed start, Programme time indicator Symbols Yes Light Light Acoustic signal Orbital Single With electronic setting	545 mmLED display (3 digit)818 mmElectronicDelayed start, Programmetime indicatorSymbolsYesLightLightConcealed heatingelementOrbitalSingleWith electronic settingYesTotal AcquastopAcoustopDelayed startDelayed start, ProgrammeSingleWith electronic settingYesDetail AcquastopAdjustable feetBack coverDepth of dishwasher with open door (mm)Back feet adjustable

Top cover

In plastic

### Performance / Energy Label - Reg. 2019



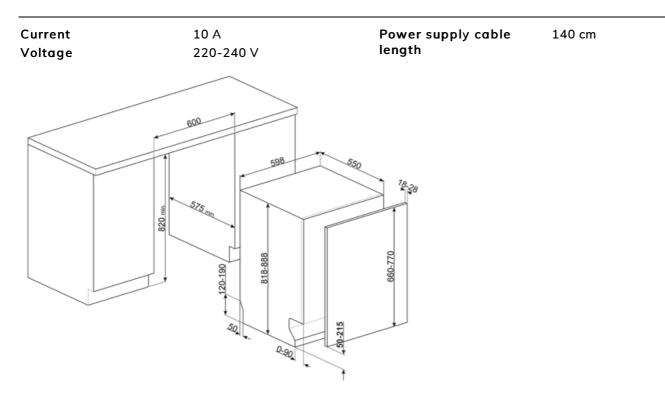
Energy Efficiency ClassCEnergy consumption73 KWh[per 100 cycles, based73 KWhon the eco programme]73 KWhRated capacity (ps)13Water consumption [per 9,0 litrescycle]9,0 litres

Programme duration4:00 h:minAirborne acoustical46 dB(A) re 1 pWnoise emissionsCAirborne acousticalCnoise emission classEnergy efficiency IndexEnergy efficiency Index43,8(EEI)C

# **Electrical Connection**

Plug	(F;E) Schuko	Frequency (Hz)	50 Hz
Connected power	1800 W	Type of connection	Single-phase







### Not included accessories



### KIT82CN

### KITFLEXI



Kit for 60cm dishwashers with FlexiFit hinges for door panel weight >11 kg (max 15 kg 82 cm and 13,5 kg 86 cm)

#### KITPL60B



Toekick Kit in White colour with adjustable height and deepness. Can be installed over all the fully integrated and underbench models with variable fulcrum or flexifit hinges.

### KITPL60X



Toekick Kit in Stainless Steel with adjustable height and deepness. Can be fitted over all the fully integrated and underbench models with variable fulcrum or flexifit hinges.



### кіт82сх

#### KITGH

Kit glass holder. It has to be fitted on the first basket but only if there are foldable racks

### KITPL60N

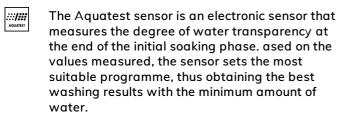
Toekick Kit in Black colour with adjustable height and deepness. Can be installed over all the fully integrated and underbench models with variable fulcrum or flexifit hinges.

### KITPLV2

Kit extension for dishwasher and washing machine: lenght mt. 2



# Symbols glossary





Energy efficiency class C



Delay Timer: Option to postpone the start of the desired programme by up to 24 hours in order to programme the dishwasher to run at the desired time.



The FlexiFit hinges allow the kitchen panel to slide over the dishwasher door, allowing a minimum kitchen plinth height of 5 cm.



Noise Level: Excellent insulation and special devices keep noise to a minimum.



Orbital wash system distributes water evenly throughout the 60cm dishwasher cavity, directing water with precision to ensure an excellent wash.



Crystals: The Crystals programme is dedicated to delicate dishes such as glasses and china.



Mix: The Mix programme is suitable for mixed crockery and everyday pots and pans, without any particular incrustation.



Express 27': The Express 27' programme is a quick wash cycle, at low temperatures, for lightly soiled dishes.



000 9 lt 13 place settings: Number of place settings.

System WaterSave ensures the best washing results with minimal water consumption depending on the model of dishwasher.



To improve the drying of dishes without leaving stains.



82 cm high

The Dry Assist + option, in addition to saving energy, ensures perfect drying of the dishes by opening the door automatically at the end of the washing cycle.

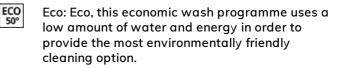
FlexiZone: The ½ load flexizone allows you to wash a reduced load saving energy, water and time and there are no restrictions on where the items are placed.



1/2

Noise Level: Excellent insulation and special devices keep noise to a minimum.

Auto 45°- 65°: The auto programme regulates the length of a cycle depending on the need for a pre-wash and the number of rinses required.





Soak programme: The soak programme provides a rinse to prevent dirt from drying.



Ultraclean: The Ultraclean option performs a final rinse at a high temperature of 70°c eliminating virtually all bacteria.

~
~~
ACQUASTOP

Total Acquastop: In addition to the partial Acquastop protection present in all Smeg dishwashers, some models have an electronic device fitted to the water intake hose, which monitors water levels in the machine, detects leaks in the hose and switches off the water supply immediately when necessary.



GREEN EXPRESS Washing programme with low water and energy consumption.



60 min Quick wash cycle for normally soiled mixed loads such as dishes and pans, even with dried-on residues. Dishes are washed and dried in 60 minutes.



Allows you to enable additional programs when selected together with any wash cycle. After having selected the required wash cycle, press the button ( ÷

Dishwasher cleaning cycle. The cycle should be started with the machine empty, without dishes. It is recommended to run the program every 2-3 months, using special dishwasher detergents.

<b>175°</b>	HYG
	prog

HYGIENE 99.9% High-temperature washing programme. The 75° rinse guarantees the removal of 99.9% of germs and bacteria.



# Benefit (TT)

#### Orbital Wash System

Even water distribution, deep cleaning and low noise thanks to the dual rotating spray arms

Orbital washing system, which, thanks to its double arm, its 7 water exit points and thanks to overlapping and simultaneous rotations and 40 rotations per minute, allows ample coverage of the tank area, thus guaranteeing optimal results in any basket-loading configuration.

#### Flexifit hinge system

Smooth-running door for optimal integration into the kitchen deisgn

The height of the plinth can vary from 5 cm to 21.5 cm, allowing it to fit perfectly into the cabinet. Thanks to this solution, the dishwasher blends harmoniously into its surroundings, with the door and plinth perfectly aligned with the other kitchen furniture.

#### DryAssist+

The Dry Assist+ system of automatic door opening at the end of the cycle ensures fast and energy-efficient drying